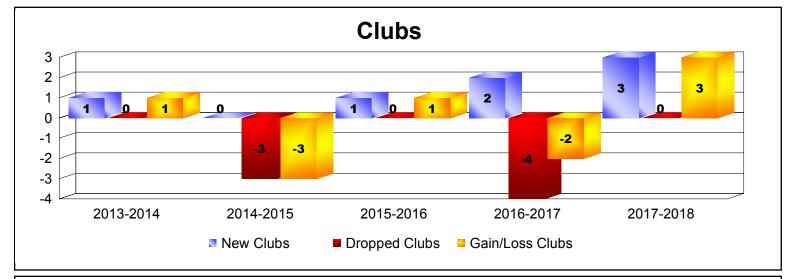
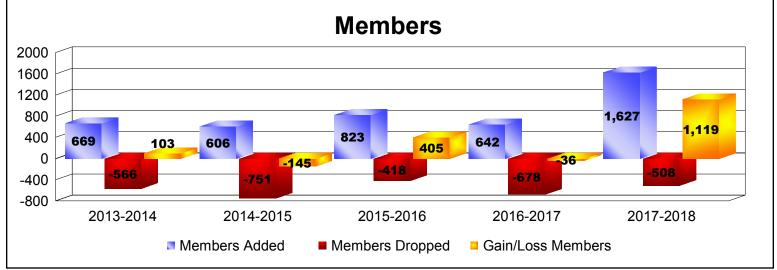
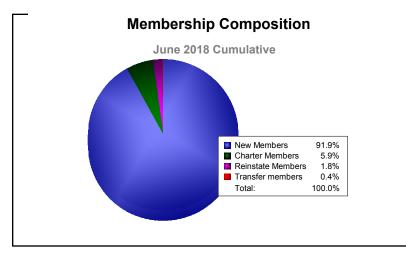
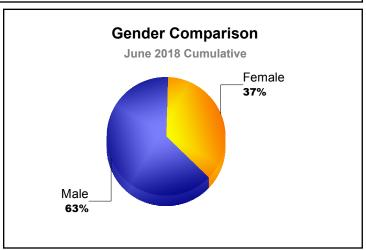
District 300C1 As of June 2018 Cumulative

Year	New Clubs	Dropped Clubs	Gain/ Loss Clubs	New Members	Charter Members	Reinstate Members	Transfer Members	Total Member Added	Total Members Dropped	Gain/ Loss Members
2013-2014	1	0	1	551	38	64	16	669	-566	103
2014-2015	0	-3	-3	531	7	57	11	606	-751	-145
2015-2016	1	0	1	660	112	36	15	823	-418	405
2016-2017	2	-4	-2	476	88	64	14	642	-678	-36
2017-2018	3	0	3	1496	96	29	6	1627	-508	1119
Average	1	-1	0	743	68	50	12	873	-584	289









MBR0065 Page 1 of 1 8/27/2018 9:23:03AM